

TEAM REGISTRATION GUIDELINE

Volleyball

Version: 8 April 2019



Volleyball Information System (VIS) (The FIVB reserves the right to update these regulations as and when required)

The FIVB has developed the Volleyball Information System (VIS), which is used for all results management during the Volleyball Nations League. The main purpose of VIS is to inform the National and International Media of match results and of Teams' and individual Athletes' statistics. Therefore, to register the Team, please follow next steps:

Step 1:

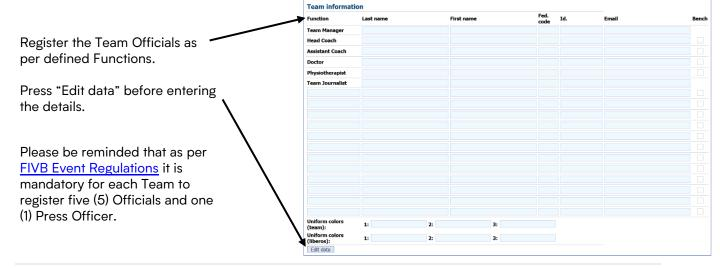


In order to start the registration, please go to VIS Team's profile (www.fivb.org/visasp), use the "VB"/ "Club" username and password provided by FIVB.

Step 2:

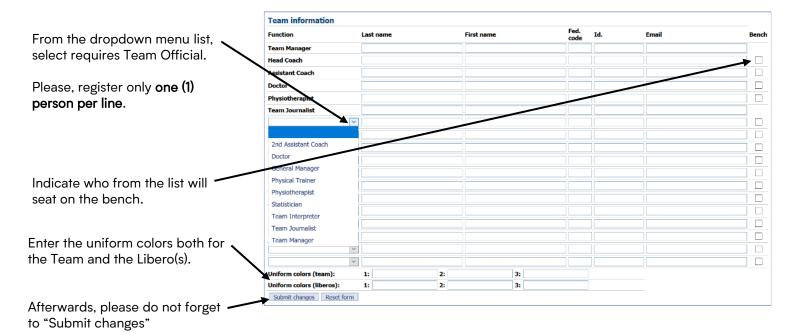


Step 3:





Step 4:



Step 5:









Step 6:

In order to update Athlete's personal data, please return back to the "Players" section and press at the name of the required Athlete.

Players
There are 4 players in the list and 0 of them are selected.

Name Shirt name Birthdate H W Club O2 O2bis

Appositionation Guilla Appositinetto 02-0ct-87 179 66 A.G.S. S.R.L. Venezia

Appositionation March Appositionation 02-2ct-87 183 63 AGS

Appuro 05-Mar-77 177 69 Pomi Casalmaggiore

Appuro 15-inserv Appuro 05-Mar-77 177 69 Pomi Casalmaggiore

Appuro 15-inserv Appuro 05-Mar-98

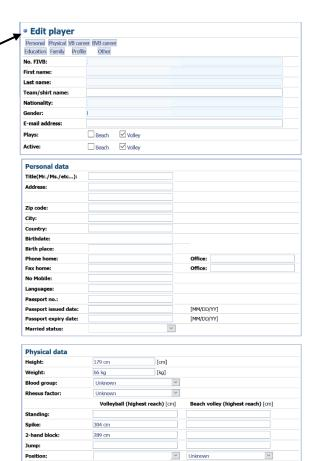
Select players Edit roster Update players Print O-2A Print O-2b Print O-2b

The player has not completed the online Anti-doping Educational Programme (Play Clean)

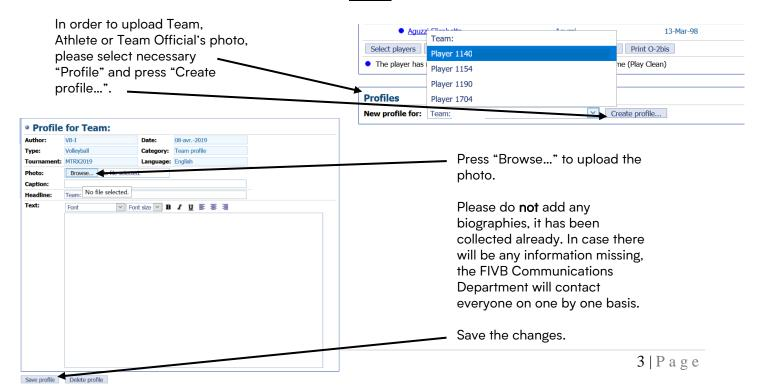
All the information must be added to the Athlete's profile.

Nevertheless, the most important points are:

- Team/shirt name
- E-mail address
- Phone Number
- Languages
- Passport's details (number, issued/expired dates)
- Physical data (height, weight, spike, jump, position and etc.)
- Volleyball career (to be added manually)
- To the "Web site" line, please add the links to all personal Athlete's social media accounts



<u>Step 7:</u>





Photos Requirements

(The FIVB reserves the right to update these regulations as and when required)

General Information

The Team Delegation's photos will be used in various channels such as VIS Team Profile, Team Delegation's profile on the FIVB website, accreditations, headshots to be used in TV Graphics and Sport Presentation for the Athletes' introduction.

Therefore, there are several Standards that shall be comply for the photoshoot:

- A high-quality camera is essential for sports photography. Digital single-lens reflex cameras (DSLRs) are recommended in use. If using a DSLR is impossible, a good mirrorless camera could be used as an option. The camera's settings should be optimized depending on the location and the lighting conditions;
- ✓ The FIVB requires the photos with a high-resolution (HD), all images must be at least 5792x8688px and set at highest quality setting to produce an acceptable file dimension for submission. Please keep in mind that megapixels (MP) are different from megabytes (MB), as they refer to the dimensions and not the file size;
- ✓ The files must be in RAW format, so the FIVB Production Team could use them for TV Graphics and Sport Presentation;
- ✓ Each of the Team members' faces and T-shirt numbers must be clearly appeared;
- ✓ The T-shirt can be one of the registered colours except the white (unless it is a national colour), as it might blend with the background. In case there is a strong need to use white T-shirts, the background must be grey for such photo;
- ✓ The photo must be taken no longer than three (3) months ago at the time of submission;
- ✓ All the Sponsors displayed on the T-shirts must be the same as registered on the Advertising on Team Uniform Form for respective event;
- ✓ No other advertisement (except registered one on the Teams Uniform) is permitted to be displayed on the photo;
- ✓ The net stickers shown on the photo shall contain only the "FIVB" or any of the FIVB Official Sponsors & Partners' logos (e.g. Senoh, Mikasa and etc.), otherwise, no advertisement should be presented on the net system on the photo;
- √ No strong photoshop is permitted, only slight retouch (if necessary);
- ✓ The FIVB requests all the Teams to follow the professional style and to respect other countries' cultural norms and values during the photoshoot.

Specific Photo's Requirements (Individual Photo)

FIVB follows the main goal to make Volleyball as inclusive as possible and to have excellent role models (athletes) which would be world-famous and recognized by different generations. We believe that good visual image of our athletes will help achieving our common aim, therefore, there were created several standards for the Individual Photo:

1) Medium Long Shot (Athletes)

Will be used for: VIS registration, accreditation, FIVB website, TV Graphics in Sport Presentation, etc.



Criteria:

• Background: white only

• Eyes: always looking to the camera

• Face: relaxed, smile

• Jersey: athlete's number & sponsor(s) should be

• Hands: behind the back

• Body Position: straight to the camera

2) Medium Long Shot (Team Officials)

Will be used for: VIS registration, accreditation, FIVB website, TV Graphics in Sport Presentation, etc.



Criteria:

• Background: white only

• Eyes: always looking to the camera

• Face: relaxed, smile

Jersey: sponsor(s) should be visible (official warming up suit)

• Hands: behind the back

• Body Position: straight to the camera



Specific Photo's Requirements (Team Photo)

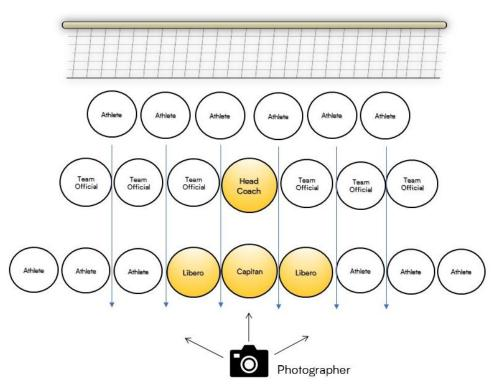
The Team Photo plays an essential role in Team's presentation, it gives first impression of the Team to their fans. Moreover, proper team picture helps to recognize each player and to avoid any technical issues which could occur during the Event. FIVB requests to provide each Team with a high-quality photo, according to the following standards:

Three (3) lines Team Photo

- Three (3) lines are separated in three (3) levels (liked showed on the picture)
- Photo Shot: centralized
- Body Position: straight to the camera
- Face: smile
- Jersey: each athlete's number should be visible



Team Photo structure



Abbreviations:

- Athlete = 3rd line: standing up on the bench (straight to the camera, hands behind)
- Team Official = 2nd line: standing on the floor (straight to the camera, arms crossed in front)
- ➤ Head Coach = 2nd line: standing behind the Capitan
- Athlete = 1st line: sitting on the chairs, volleyballs in hands, FIVB logo facing the camera (athletes = straight to the camera)
- ➤ Capitan = 1st line: sitting in the middle
- Libero = 1st line: sitting on each side from the Capitan

First line (Athletes)



Second line (Team Officials)



Third line (Athletes)



Criteria:

- Background: Volleyball net
- Eyes: always looking to the camera
- Face: smile
- Jersey: Athlete's number should be visible
- Hands: Front row, holding the volley-ball
- Ball: FIVB logo facing the camera
- Body Position: straight to the camera, proper sitting on the chair, feet straight on the floor
- Knee pads (if any) to be worn properly

Criteria:

- Background: Volleyball net
- · Eyes: always looking to the camera
- Face: smile
- Official sport outfit (official training suit or polo shirt)
- Team Jersey: visible country flag and name
- Hands: crossed in front like on the following picture
- Body Position: straight to the camera
- Standing behind 1st line Athletes

Criteria:

- Background: Volleyball net
- Eyes: always looking to the camera
- Face: smile
- Jersey: athlete's number should be visible
- Hands: behind the back
- Body Position: straight to the camera
- NO knee pads on the photo
- Standing on the bench in between 1st and 2nd lines (athlete must be completely visible)



Additional Requested Information

(The FIVB reserves the right to update these regulations as and when required

Besides the Photos and Athlete's personal data provided in the VIS Profiles, the FIVB also requests each National Federation / Team Delegation to submit following:

- ✓ Athlete's valid passport's copy for personal verification;
- ✓ Athletes' and Team Officials' Names pronunciation records:
 - a. for everyone who is registered to the competition (on O-2A/O-2 Forms)
 - b. each record to be saved as a separate file
 - c. high-quality sound with clear pronunciation
 - d. on record just pronounce Full Name of the Athlete / Team Official as registered on O-2A/O-2 Forms
 - e. use the naming convention for the file as follows:

for the Team Official: **Title_First Name_Last Name_Function_Country Code** (e.g.: Team Official_Gilberto_Filho_Team Manager_BRA)

for the Athlete: **Title_T-Shirt Number_First Name_Last Name_Country Code** (e.g.: Athlete_10_Vladimir_Grbic_SRB)

Please, send requested files to the FIVB - <u>sportsevents@fivb.org</u> as per indicated in the Specific Competition Regulations deadlines for respective competition.